

## Vision Zero

20/25 Speed Limit Proposal

City Council Briefing September 20, 2016 Scott Kubly & Darby Watson Seattle Department of Transportation



Seattle Department of Transportation

### Our mission, vision, and core values

**Mission**: deliver a high-quality transportation system for Seattle

Vision: connected people, places, and products

Committed to **5 core values** to create a city that is:

- Safe
- Interconnected
- Affordable
- Vibrant
- Innovative

### For **all**

### **Presentation overview**

- Vision Zero update
- Speed limit adjustment proposal
- Data
- Legislation
- Roll out plan



## Vision Zero update

- Launched February 2015
- National trends
  - 8% increase in deaths
  - 35,000+ deaths nationally in 2015
  - More than 4 million injuries
- Seattle
  - 20% decline in serious injuries
  - Slight increase in fatalities 2015

#### KOMONEWS



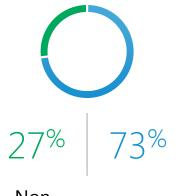
## 2016 speed limit proposal

To reduce transportation-related injuries and deaths, SDOT proposes to:

- Lower speed limit on all non-arterial (local) streets from <u>25 to 20 mph</u>
- Reduce speed limits in the City Center from <u>30 to 25 mph</u>
- Legislate speed limit changes

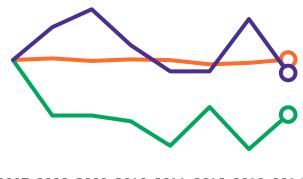
### 13,000 Collisions/Year on Seattle Streets











Average Daily Traffic +0%

Bike/Ped Serious and Fatal Collisions -9%

Other Serious and Fatal Collisions -38%

2007 2008 2009 2010 2011 2012 2013 2014 -38

Vehicle safety has improved significantly, but not for people walking and biking

Fatal Collisions 2013-2015



Pedestrian and bicycle collisions make up **7%** of total crashes but **47%** of fatalities




9 out 10 bike/ped collisions result in injury


### Speed is Primary Factor in Fatalities and Serious Injuries

- Higher speeds increase the likelihood and severity of collisions
- Speeding contributes to 25% of fatalities annually





<u>30</u> мрн



# Pedestrian collisions

- 450 pedestrian collisions annually citywide
- Older pedestrians overrepresented in fatality data
  - 70% of pedestrian deaths people age 50 or older
  - 55 to 64 year old age group growing fastest



### Non-arterials

- Proposal: reduce speed limit from 25 to 20 mph
- Applies to 2,400 miles of streets
- Leverages Safe Routes to School
- Streamlines Traffic Calming Program

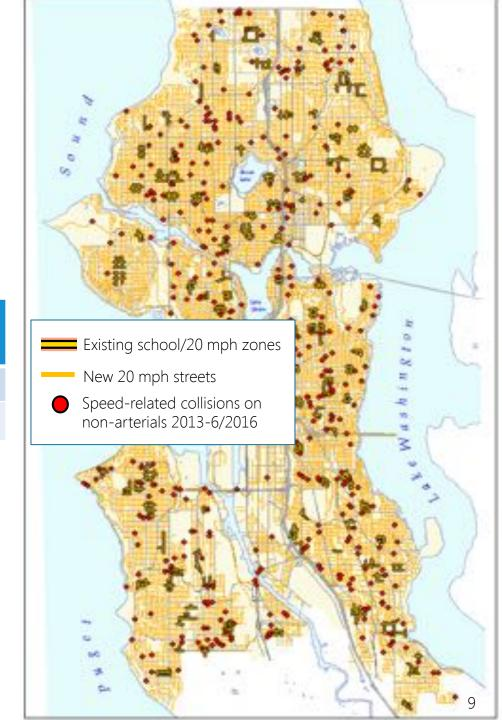
#### Average annual collisions Non-arterial streets

Total	Injuries	Serious injuries	Fatalities
3594	400	14	2

#### Seattle or suburbs: Why do we choose to live where we do?

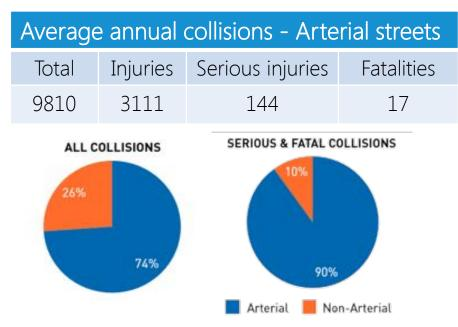
Survey data shows walkability beats affordability as the top priority for residents of central Seattle neighorhoods, in contrast with other parts of the region.





## Arterial streets

- Proposal:
  - Reduce *default* arterial speed limit from 30 to 25 mph
- Consistent with WA State speed limit for city streets
- Seattle only city in King County with a default speed limit higher than 25 mph (39 cities)





### **Center City**

- Applies to arterials streets in the city center neighborhoods
- Speed contributes to 42% of traffic deaths downtown annually
- 600+ pedestrian collisions last three years
- Signal timings changed to 25 mph design speed

Street name	Collision rate (per million entering vehicles)	
1 <sup>st</sup> Avenue	13.9	
University St	17.0	
Pike St	19.3	
Pine St	18.4	
Rainier Avenue S	11.4	



## Other arterials

- Posted speed limits outside of center city will not change
- Speed limit signage improvements citywide
- Ongoing review of speed limits on other arterial streets
- Adjustments paired with street design changes



2015 Rainier Ave S Speed Limit Reduction (30 mph to 25 mph)

Total Collisions	Injury Collisions	Ped and bike collisions		
-14%	-31%	-40%		
Transit travel times (peak hours)				
	Pre-project	Post-project		
SB	15:34	15:36 (no change)		
NB	19:32	16:31 (improvement)		

## Legislation

- Amend SMC 11.52.060 to reduce the non-arterial speed
- Amend SMC 11.52.080 to reduce the d*efault* arterial speed limit



## Roll out

### Street design changes

- 500+ sign changes
- Engineering improvements

### Communications

- TV, radio and print media
- Events
- Yard signs

### Enforcement

- High Visibility Enforcements
- Data-driven prioritization



SEATTLESPEED LIMITSARTERIALS25NON-ARTERIALS20UNLESS OTHERWISE POSTED

New signs



### darby.watson@seattle.gov | (206) 684-7609

### www.seattle.gov/transportation





Seattle Department of Transportation